RECIDIVISM & JUSTICE REINVESTMENT

Marion County PSCC October 10, 2017

RECIDIVISM

2015 ORS 423.557

- "Recidivism" defined for statistical evaluations
- (1) As used in this section, "recidivism" means the arrest, conviction or incarceration of a person who has previously been convicted of a crime, if the arrest, conviction or incarceration is for a new crime and occurs:
- (a) Three years or less after the date the person was convicted of the previous crime; or
- (b) Three years or less after the date the person was released from custody, if the person was incarcerated as a result of the conviction for the previous crime.

3194 New Definition of Recidivism

- Arrest, conviction, or incarceration for a new crime within 3 years of conviction or release from custody
- CJC has worked to compile data from existing data systems
- Limitations:
 - Federal and out-of-state data is not included
 - We are limited by data in existing electronic data systems. If conviction or arrest is not entered as a new crime in these systems, the recidivating event is not captured for analysis

Cohorts

- The same DOC cohorts have been used in this analysis
 - Parole-PPS: 6 month cohorts of those released from prison or felony local control sentence
 - Probation: 6 months cohorts of those sentenced to felony probation

Incarceration

- Available from DOC data
 - Includes prison admissions and felony jail sentence admissions
 - Does NOT include misdemeanor jail sentences
- Incarceration rate is presented, which shows the percentage of a cohort incarcerated for a new crime within 3 years.

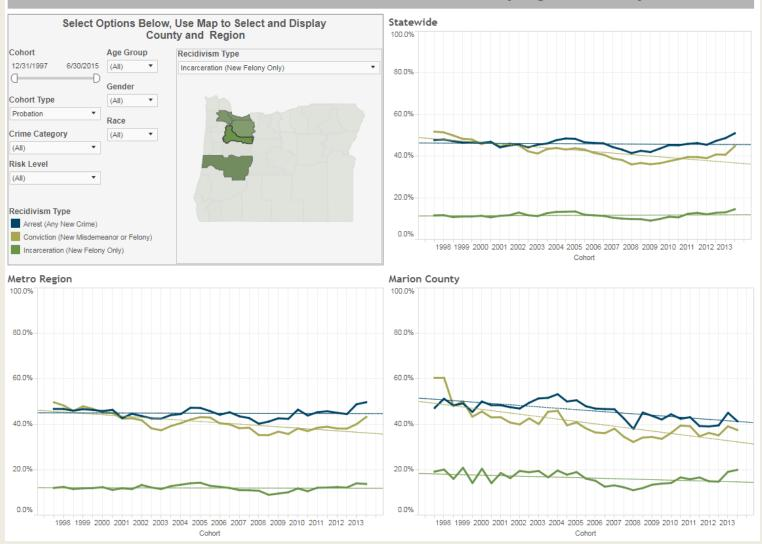
Conviction

- Available from OJIN and Odyssey data
 - Includes misdemeanor and felony convictions from Oregon's 36 circuit courts
 - Does NOT include convictions from municipal courts or justice courts
 - Name and DOB matching is used to match records where the SID number is missing
- Conviction rate is presented, which shows the percentage of a cohort convicted of a misdemeanor or felony new crime within 3 years.

Arrest

- Available from LEDS data
 - Includes finger-printed arrests entered into LEDS
 - Does NOT include other non-finger-printed arrests such as cite and release arrests
- Arrest rate is presented, which shows the percentage of a cohort arrested for a new crime within 3 years.

What Do Three Year Recidivism Rates Look Like Over Time by Region and County?

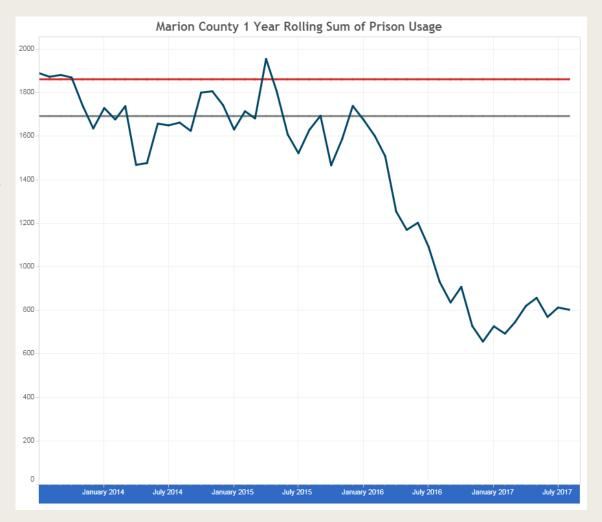


PRISON USE

- County Past One Year Sum of Prison Months
- Baseline 7/1/12 to 6/30/15
- Baseline +10%

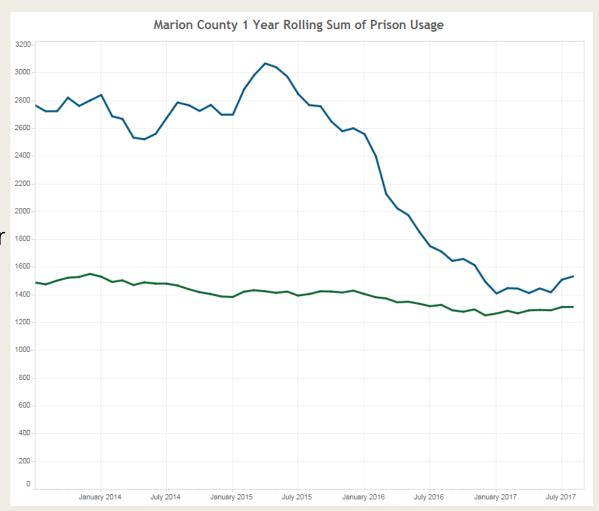


- County Past One Year Sum of Prison Months
- Baseline 7/1/12 to 6/30/15
- Baseline +10%

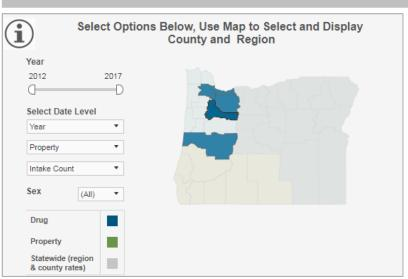


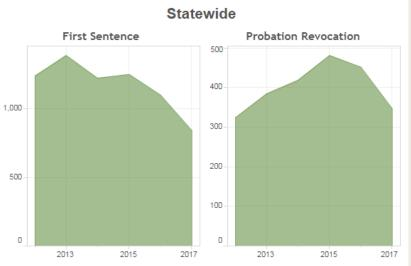
Rates per 100,000

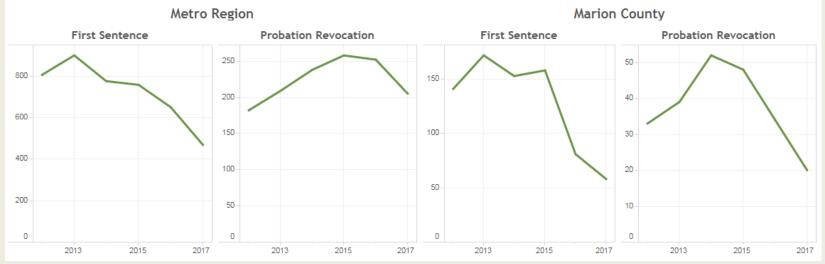
- County Past One Year Sum of Prison Months
- State Past One Year Sum of Prison Months



What Do Drug and M57 Property Crime Intakes Look Like Over Time by Region and County?







QUESTIONS?

ross.caldwell@oregon.gov

503-378-6229